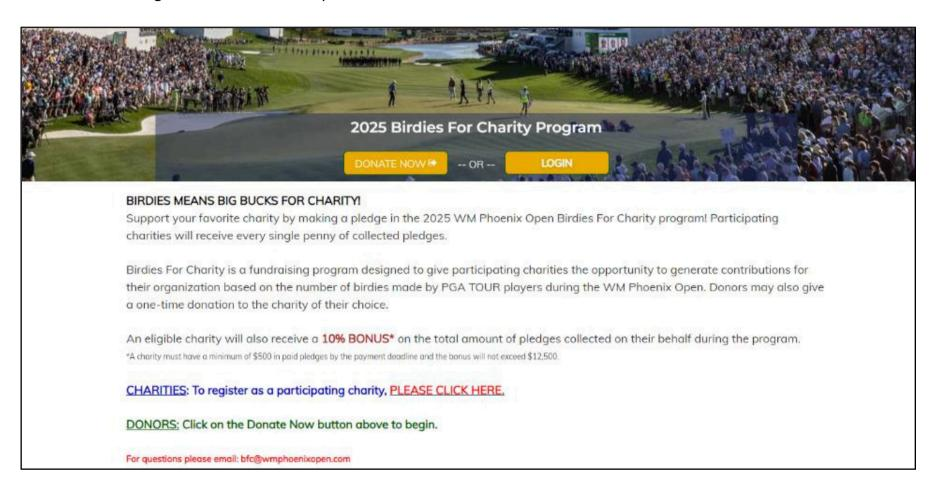
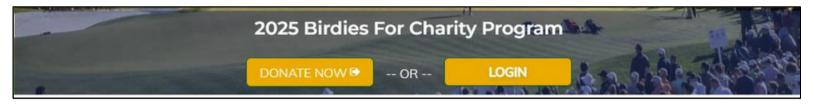
## **2025 Birdies For Charity – One Time Donation Tutorial**

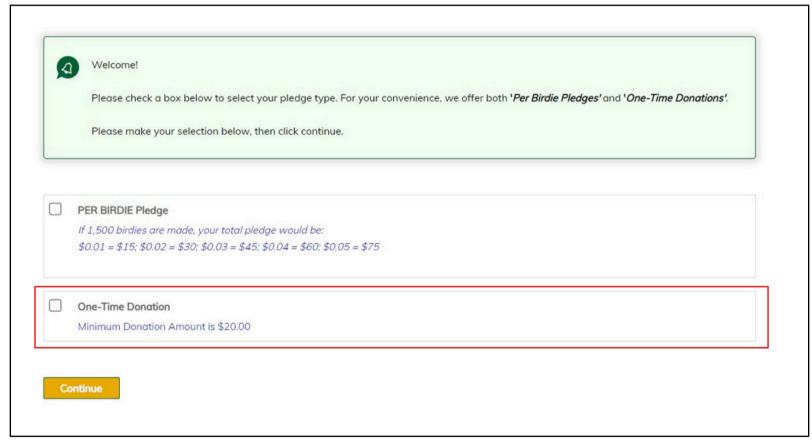
Website Home Page - www.birdiesforcharityaz.com



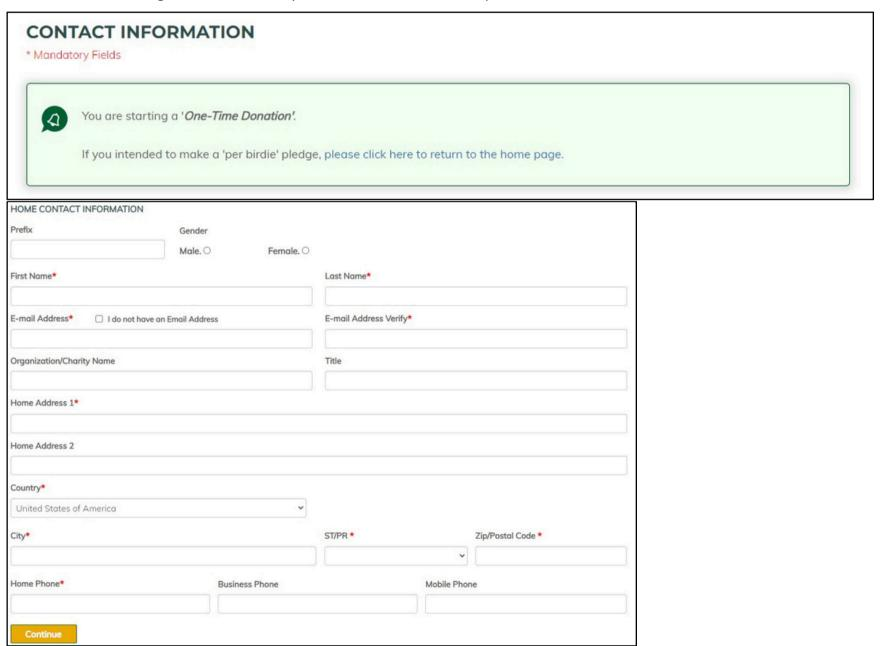
**To Donate** – Click the Donate Now button on the home page.



## **Select Donation Type –** One-Time Donation



One-Time Donation Registration – Enter in your contact information and press Continue.



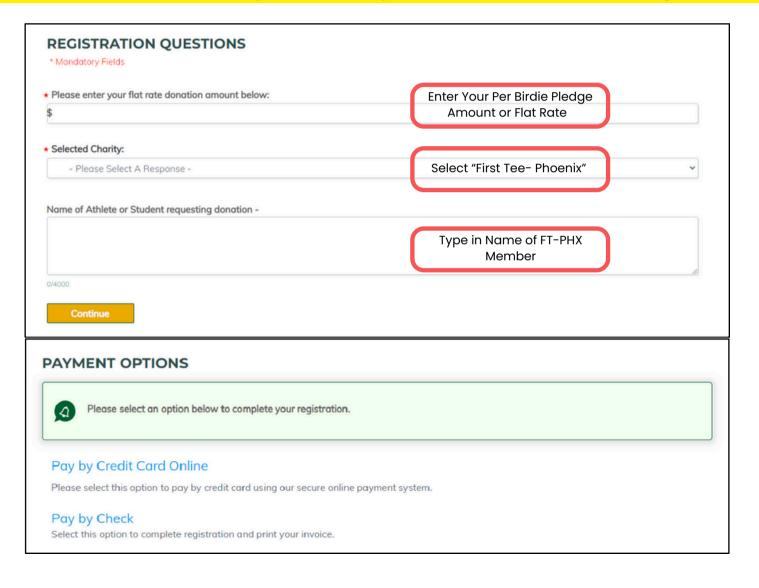
## One-Time Donation Amount and Charity Designation -

Enter the amount you would like to donate. (Minimum \$20 donation)

Next, select the charity you are supporting from the drop-down menu and select Continue.

To pay your one-time donation you can pay immediately by selecting Pay by Credit Card Online or you can Pay by Check to complete your registration and receive an invoice.

Enter Pledge Amount. Make Sure to select **"First Tee- Phoenix"** as Charity. Make sure to have Sponsor enter name of the First Tee- Phoenix Member. If the sponsor doesn't provide a member name we can't give them credit for the pledge!



**One-Time Donation Confirmation** – Your one-time donation has been successfully recorded. Please review the confirmation page below to confirm your donation amount and charity designation.

